

The Clipper Titan 44 Cleaner

A eight screen cleaner that utilizes eight decks. In the top shoe each of the 4 screen decks uses 4-26" screen sections with a split-scalp flow with the screens set at a 8 degree pitch. In the bottom shoe each of the 4 screen decks uses 4-26" screen sections with a 4-way split-sift flow with the screens set at a 10 degree pitch. A total of 312 Square feet of screen area.



STANDARD FEATURES:

- 4" square tubing frame that is 1/4" (6.35mm) thick.
- Exclusive electronic variable speed 1/2" throw on eccentric drive of cleaning shoes for smooth seed flow and maximum seed separation.
- Reverse incline back fan unit to develope up to 11,000 CFM @ 5" SP. Drive setup can easily be changed to match air and electrical requirements.
- Electronic variable speed vibratory inlet feed hopper with adjustable internal gate for uniform seed flow thru air column and onto screens.
- New style heavy duty screen cleaning ball trays so that screens can be changed without removing ball trays.
- 2 calibrated air gate controls that work in combination with back adjustable doors for precise air separation settings.
- Replaceable metal screenways and rubber screen seals for ease of future repair.
- New style shoe hangers and drive connectors for smooth counter balanced operation.
- Air lock discharge trash augers with bottom access door for ease of cleanout.

CAPACITIES:

 Small Seed
 325-650 BPH
 (4.4-8.2 MTH)

 Medium Seed
 650-1300 BPH
 (8.2-16.5 MTH)

 Large Seed & Wheat
 1300-2000 BPH
 (34-54.5 MTH)

 Market Cleaning
 2500-3500 BPH
 (68-94 MTH)

Note: Capacities may vary depending on seed condition, moisture content, seed varieties, types and volumes of contaminants to be separated and the percentage of foreign material accepted in the final product.

OPTIONS:

- Over 150 different standard screen sizes available with additional screen sizes available upon request.
- Bottom blast fan for specialized or extreme air separation requirements.
- Grease line package to grease machine from central location.
- Various motor drive packages of 50 or 60 Hertz, TEFC or Ex-Proof
- Side mounted control panel to control electronic variable speeds from one location.
- Calibrated hopper gate control extended down to side of machine.

TECHNICAL SPECIFICATIONS:

Extreme Height 161.5 inches / 410 cm with Bottom Fan 178.5 inches / 453 cm Extreme Width 91.3 inches / 232 cm Width on Floor 71.5 inches / 182 cm Length on Floor 197.2 inches / 501 cm

ELECTRICAL REQUIREMENTS:

Main Fan Motor 15 H.P. / 11.25 Kw Eccentric Motor 5 H.P. / 3.75 Kw Vibratory Feeder Motor ½ H.P. / .375 Kw

AIR OUTPUT:

8,400 to 11,000 CFM



EMAIL: sean@northvalleyagme.com
WEB: www.NorthValleyAqMe.com

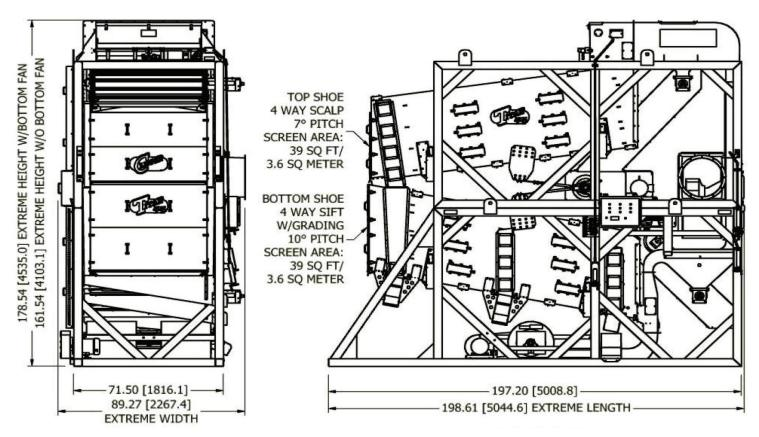
SEAN MCGIVERN NORTH VALLEY AG & MILL

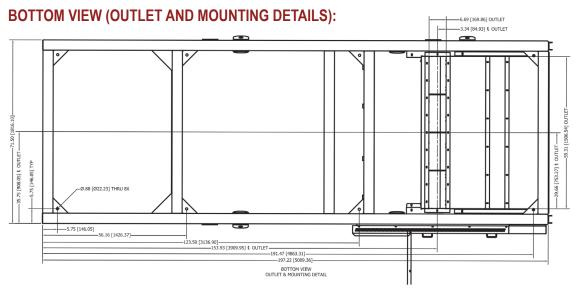


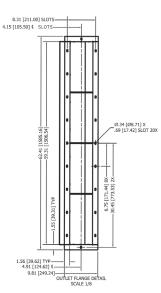


The Clipper Titan 44 Cleaner

DIMENSIONS: (INCHES)







SEAN MCGIVERN NORTH VALLEY AG & MILL EMAIL: sean@northvalleyagme.com WEB: www.NorthValleyAgMe.com

